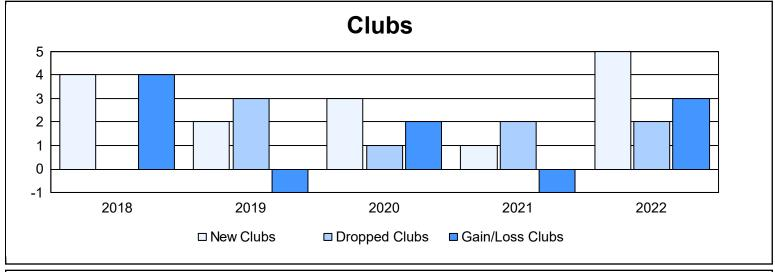
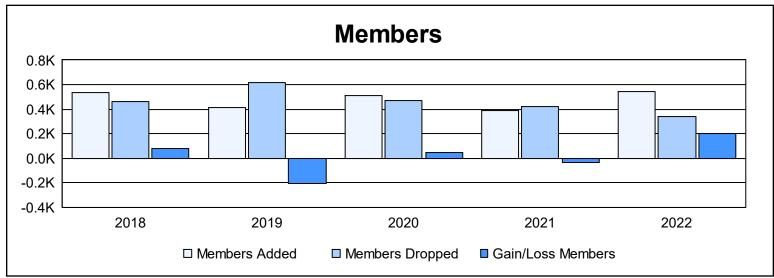
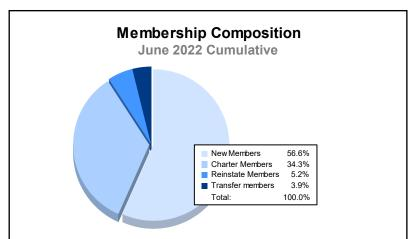
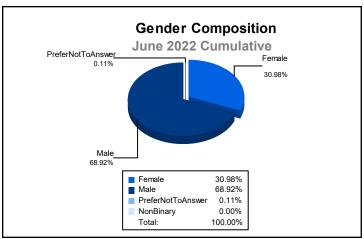
District 300D2 As of June 2022 Cumulative

Year	New Clubs	Dropped Clubs	Gain/ Loss Clubs	New Members	Charter Members	Reinstate Members	Transfer Members	Total Member Added	Total Members Dropped	Gain/ Loss Members
2017-2018	4	0	4	365	140	10	19	534	458	76
2018-2019	2	3	-1	292	67	33	19	411	613	-202
2019-2020	3	1	2	343	110	47	14	514	466	48
2020-2021	1	2	-1	310	45	19	11	385	423	-38
2021-2022	5	2	3	307	186	28	21	542	339	203
Average	3	2	1	323	110	27	17	477	460	17









MBR0065 Page 2 of 2 8/10/2022 3:05:05PM